4-270 Hinge Pr01 270°

Nested door

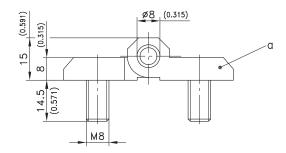
Product Notes:

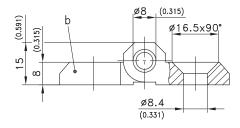
- · Fasten to panel with screws
- Grounding with washer
- RH or LH application
- Two opening angles 180° or 270°
- · Combination of screws and studs on request
- · Tool-less installation see Product System 4-270SL
- · Stainless steel see Product System 7-200

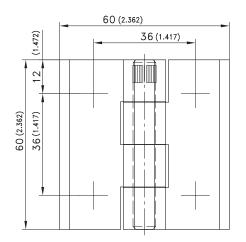
Material:

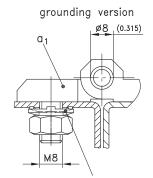
- · Leaves: Zinc Die, Chrome Plated or **Black Coated**
- · Pivot pin and molded in screws: Stainless Steel
- · Pin: Steel, Zinc Plated
- · Grounding washer: Steel, Zinc Plated
- Spring: Spring Steel



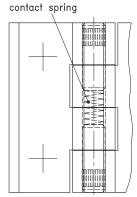








grounding washer



grounding version limited current passage

Version	Chrome Plated	Black	See Page
a) Hinge with screws M8 molded in	218-9201	218-9202	
a1) with screws M8 molded in, grounding version	-	218-9422	
b) with countersunk holes for M8	218-9203	218-9204	
Grounding washer for a1), 4 pieces	861-0146.07-00008	861-0146.07-00008	

Version b) i	n stainless steel	04.65
Countersun	k machine screws Zinc Plated	10.23

