## 4-095 Concealed Hinge Pr02 120°

Nested door

## 120° COM

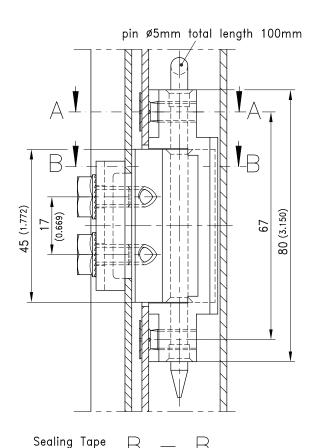


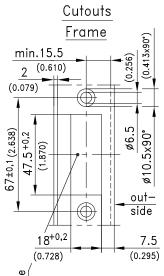


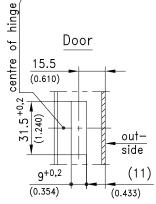
- RH and LH application
- 120° opening angle

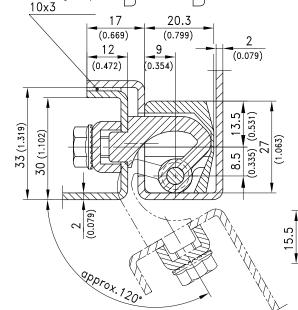
## Material:

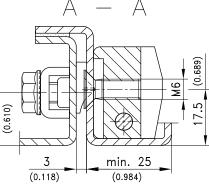
- · Leaves: Zinc Die, Zinc Plated
- Fastening clip and pin: Steel, Zinc Plated











Concealed Hinge
Fitting hardware included

Part No. 222-9301