4-393SL Concealed Hinge Pr02 120° SNAP-LINE

Tool-less installation, Nested door, Lift-off








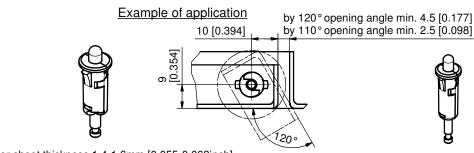
- · Can be used at the top and bottom of the door
- Space saving design
- · Door cutout and frame cutout differ in
- · The spring loaded pin allows for an easy and quick installation and removal of the door

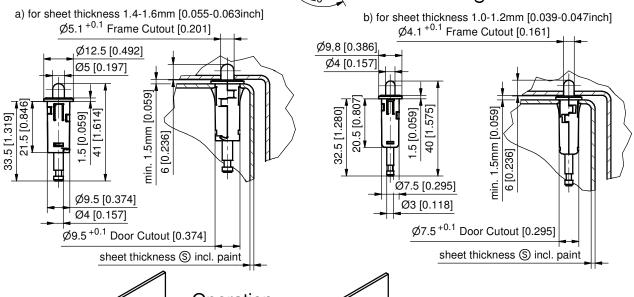
Material:

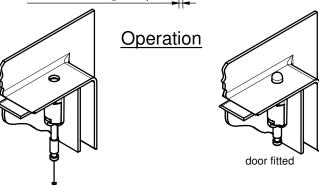
· Housing: PA, Black · Pin: Steel, Zinc Plated











pull the spring-loaded pin for installation and removal of the door

	\$	Part No.
a) Concealed Hinge	1.4 - 1.6 mm	245-9303
b) Concealed Hinge	1.0 - 1.2 mm	245-9301