7-260 Hinge Pr01 270°

Nested door, Stainless Steel, Three versions - one lift-off

270° Complian

Product Notes:

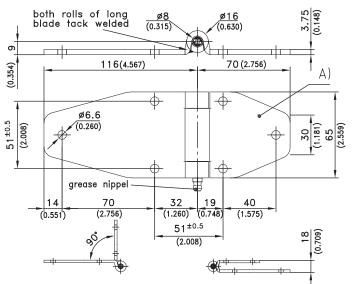
- · Fasten to panel with screws
- 270° opening angle
- · One version is a lift-off
- Zinc die see Product System 4-278

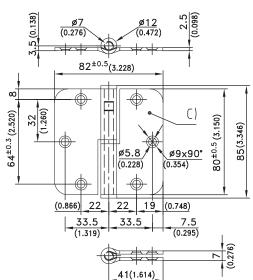
Material:

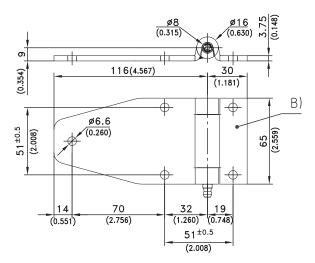
 Hinge parts: Stainless Steel AISI 304, Matt Polished

· Hinge: Stainless Steel, Satin Polished









	Part No.
A) Hinge	267-9005
B) Hinge as A but with shortened hinge half	267-9007
C) Hinge, RH (as drawn)	267-9303
Hinge LH (mirror view)	267-9304